

Burling Valves

- Largest Cv per valve size
 - Possible smaller, more cost effective valve selections
 - Savings of up to 25% possible
- More accurate performance due to balanced plug design
- In-line maintenance
- Soft seat
 - Tighter shutoff
 - Class VI
- High turndown ratio
- Greater rangeability
- Extremely fast response time
- Greater metallurgical selection
- Greater inventories
 - quicker delivery
- Flexibility
- Engineering for specific applications
- Each valve fully tested before shipment

MADE IN USA!




About Burling Valves

Burling Valves traces its background and pedigree to the 1890's with its First Direct Acting Spring-loaded Regulator for a New York utility.

The Burling Family has many years of regulator and control valve design and manufacturing expertise. Advanced technology and precision is seen in all Burling Valve products.

This fast changing marketplace requires understanding and mastering of current and future technology and designs. Both new product development and existing product enhancements ensure that tomorrow's Burling products will continue the Burling tradition of leadership.

Both experienced and new engineers have come to trust Burling's integrity, engineering and manufacturing expertise.



Markets

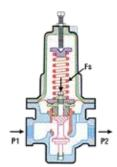
- Chemical
- Petrochemical
- Refineries
- Food
- Pharmaceutical
- Power Generation
- Energy

- HVAC
- Environmental
- SemiConductor
- Cryogenic
- Medical
- OEM
- Marine

- Automotive
- Architectural Fountains
- Atmospheric Bulk Gas
- Natural Gas
- Boilers
- Paper
- General Process

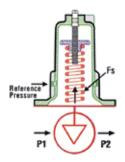


BS Series

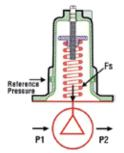


BS1 (Pressure Reducing)
Simplest regulator design

- Chemical and all simple process applications and industries
- Most fluids and medias



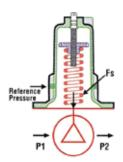
BS8 (Positive Differential Back Pressure)
By using a positive bias on spring in compression with back pressure trim produces a positive differential back pressure regulator.



BS2 (*Pressure Reducing, Differential*)

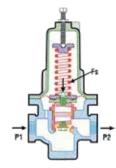
Using a sealed differential chamber instead of simple BS1 chamber produces a differential PRV

- Seal pressurization applications
- Spring atomization applications
- Spray tower applications



BS2-3 (Negative Bias Differential)
By placing spring in tension
rather than compression
produces a negative bias relative
to the reference pressure or a

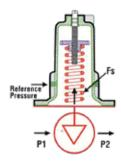
negative differential regulator.



BS5 (Back Pressure)

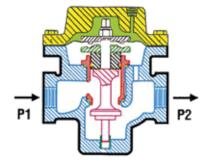
Replacing trim with back pressure trim produces simplest back pressure regulator

- Pump discharge applications
- Filter applications
- Relief valve



BS8-3 (Negative Differential Back Pressure)
Similarly, by utilizing the spring in a negative or tension mode along with back pressure trim creates a negative differential back pressure regulator.

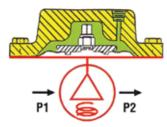
BD Series



BD3

Pressure Reducing

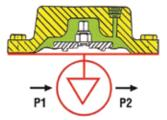
Simplest dome-loaded regulator or 1:1 "mimic" valve. Loading signal essentially equals P2.



BD4

Pressure Reducing with Return Spring

Same as BD3 except with a bottom return spring for proportional band control. Used when a "Closed Loop" or feedback to regulator is generated.

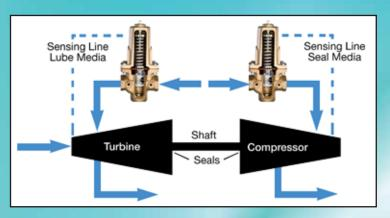


BD6

Back Pressure

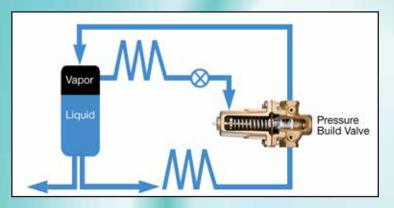
By using back pressure trim instead of standard trim, a dome loaded back pressure valve is created.

Typical Applications



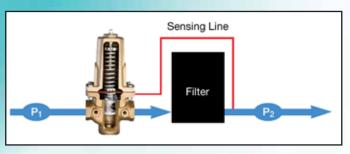
SERIES BS - SEAL PRESSURIZATION

Spring Loaded Differential Pressure Regulators are used to maintain lubrication or seal media on rotating or reciprocating equipment. The differential is maintained relative to internally sensed turbine or compressor pressures.



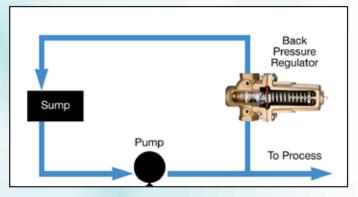
SERIES BS - CRYOGENIC PRESSURE BUILD

Pressure building regulators used to maintain pressure in vapor space above cryogenic liquid in Dewar vessels. By using a light spring with low "droop" assisted by gas pressure, a highly accurate pressure of 275 psig or more is attained. Set-point is capable of accuracies of ± 2 psig.

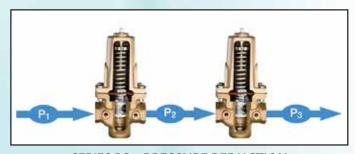


SERIES BS – CONSTANT FILTER DISCHARGE

By using a spring loaded regulator with remote sensing, constant discharge pressure after a filter can be achieved regardless of cake buildup.



SERIES BS - **CONSTANT PUMP DISCHARGE PRESSURE**By using a simple spring loaded back pressure regulator, constant pump discharge pressure can be generated regardless of demand.



SERIES BS – PRESSURE REDUCTION

Placing two or more Spring Loaded regulators in series for Pressure let-down will provide excellent accuracy, if flows are relatively constant. Valves are designed to fall-open position and minimization of "supply-line" effect.

General Specifications:

Sizes: 1/2 in. through 4 in.

Body Materials: Cast Iron, Carbon Steel, Bronze, Stainless Steel,

*Hastelloy, *Alloy 20. *Consult Factory

Trim Materials: 17-4 PH or 316L S.S., Monel, Hastelloy, others

Diaphragm Materials: 6-ply special composition (PTFE, Viton) PTFE, Viton, Neoprene, Buna N, EPDM, *Fluorosilicone, Beryllium Copper,

Stainless Steel, *Alloy 20. *Consult Factory

Seats: Extensive selection includes: Polyurethane, PTFE, Viton, others

Cv Rating: Controllable Cv Range, 4 to 220

Set Points: To Inches of Water Column

Max. Inlet & Outlet Pressure: 3000 psig @100°F (material specific) Actuators: Elastomeric Diaphragm, Metal Diaphragm or Piston

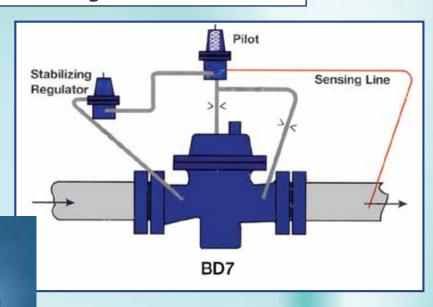
Actuator

Temperature Limits: -425° to 480°F

Dome Loaded Regulators with Pilots

Accuracy of \pm 1-2 psig is achievable with dome loaded regulators.

If greater accuracy is required, pilot operated dome loaded regulators are utilized if possible. Since pilots are narrow band proportional controllers, accuracies of 2"-3" of W.C. are possible. Pilots can be dome loaded as well as spring loaded.



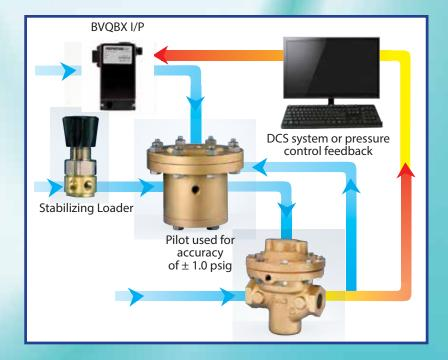
Typical pilot actuated dome loaded regulator for regulator accuracies of \pm 0.1-0.2 psig.

Dome Loaded Regulators as Control Valves

With the selection of the sensing element such as a transducer, pH meter, level control or other, coupled with a controller and I/P (extended range, if necessary) the functionality of a control valve is accomplished.

Advantages Over Control Valves

- Quicker dynamic response (10 cycles per second)
- More compact design (over 30% smaller)
- No fugitive emissions
- Higher turndown ratio 1000:1
- Generally less expensive than control valves in both cryogenics and industrial applications (approximately 30% less expensive)



End Connections: Threaded, Flanged, Socket Weld, Butt Weld, Tube, Tri-Clamp, DIN, BSP, Others

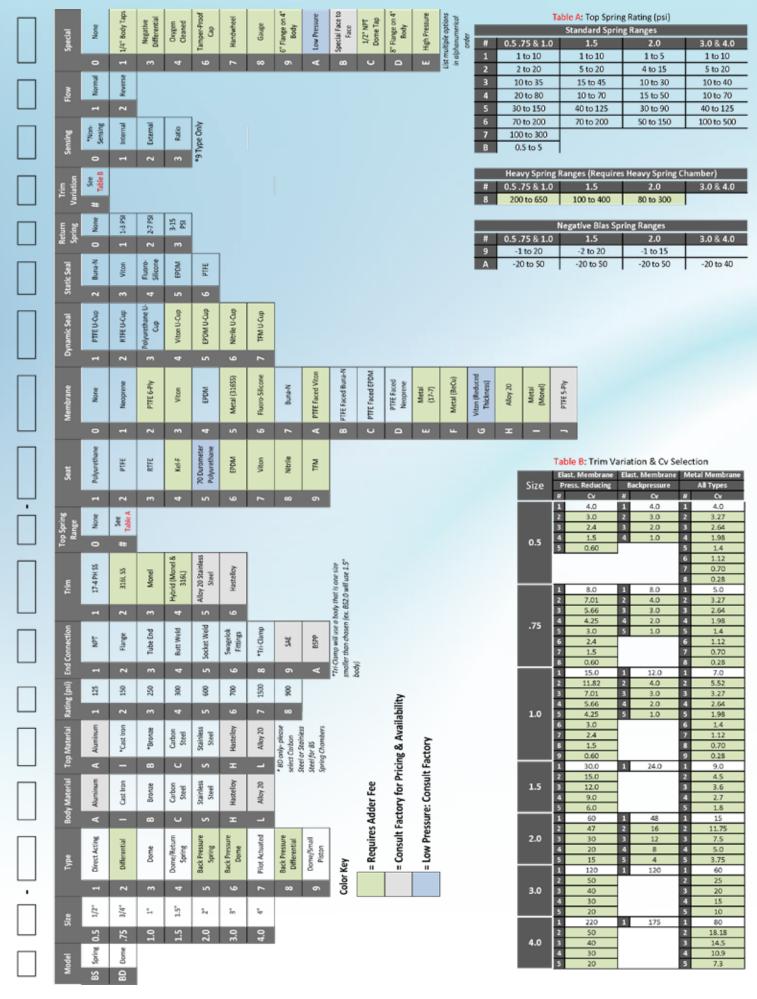
Turn-Down Ratio: 1000 : 1 Sensitivity: 1/8 in. W.C.

Dynamic Response: 10 cps (cycles per second)
Trim: Top Entry, Balanced, Quick-Change, Single Seat
Inlet Sensitivity Effect: Minimal due to balanced design.

Outlet pressure changes by 3 to 8 psig for every 100 psig variation in inlet pressure, either directly or inversely.

Sensing: Internal or external

Ratio-Loaded Configuration: Available for controlling set point when control signal is too low.



Sizing a Regulator Correctly

The following data is required for proper regulator sizing

Company							Name									
Email								Phone Number								
Fluid (media)							Specific Gravity ¹			_						
Temperature (min-r	ressure Reducing, Back Pres.				5.00	Viscosity ¹			_							
			al o	r Other - p	leas	se specit		,	.2							
Flow (min) ²						(norm)					Flow $(max)^2$					
P1 (min) ²			P1 (norm)								P1 (max) ²					
P2 (min) ²					P2 (norm)						P2 (m	ax)²				
	Additional (helpful) Information															
Application Descrip	tion															
Regulation Accu						In/Out Pipe Size Schd			nd				Sch	d		
Auxiliary Air Avail						Pipe Material			al							
Body Material	Cv					Trim Material			al							
Soft Goods Mate						End Connec			nnectio	n						
¹ This information is only required if w ² If regulator will always be operating							tory)									
100	一 .		Г		Г		Г		Г	<u> </u>			Г			
			_		L		_		_				_		_	
Prefix Model Size	e	Туре		Seat		Membrane	Dy	namic Seal	Sta	atic Seal	s	pecial		Disc*		nber Seals Gasket**
BS Spring 0.5 1	1/2"	Direct Acting	1	Polyurethane		None	1	PTFE U-Cup	2	Buna-N	1	Oxygen	1	Polyurethan		Buna-N
	_				1				3	\vdash		Cleaned		6	3	
BD Dome .75	3/4"	Differential	2	PTFE		Neoprene		RTFE U-Cup Polyurethane	3	Viton Fluoro-	Н	ligh Pressure		PTFE		Viton
1.0	1" 8		3	RTFE	2	PTFE 6-Ply		U-Cup	4	Silicone	Х	None	3	RTFE	4 F	luoro-Silicone
1.5 1	-1/2" 4	Dome/Return Spring	4	Kel-F	3	Viton	4	Viton U-Cup	5	EPDM			4	Kel-F	5	EPDM
2.0	2" 5	Back Pressure Spring		70 Durometer Polyurethane	4	EPDM		EPDM U-Cup	6	PTFE			х	None	х	None
3.0	3" 6	Back Pressure Dome		EPDM	5	Metal (31655)*	6	Nitrile U-Cup	Г				"Ту	pe 5, 6,8 Only	T)	pe 2,8 Only
4.0	4" 7	Pilot Actuated	7	Viton	6	Fluoro-Silicone	7	TFM		Color Key	,					
	-	Back Pressure	8	Nitrile	7	Buna-N			J			uuleaa Ad	dor E			
		Differential Dome/Small									Requires Adder Fee					
	9	Piston	9	TFM	^	PTFE Faced Viton					= Co	nsult Fact	ory f	or Pricing	& Ava	ilability
					В	PTFE Faced Buna- N				:	= Lov	w Pressur	e: Co	nsult Fact	ory	
					С	PTFE Faced EPDM										
						PTFE Faced Neoprene	·							rane w	ill have	
					E	Metal (17-7)				renon gas	ACB.					
	F															
Expadita Possibilities and						Metal (BeCu) Viton (Reduced										
Expedite Possibilities and						Thickness)										
Custom Solutions Available						Alloy 20	Example Full Part N					umber: BS1.0-1CC5114-113201110				
					1	Monel	Example Replacement Kit Part Number: 100BS1.0-11132-XX						2-XXX			
						PTFE 5-Ply	Number:									

BurlingValve.com 317.335.2606 sales@burlingvalves.com 7



PRESSURE REDUCING • DIFFERENTIAL • BACK PRESSURE









8250 N. 600 West McCordsville, IN 46055

burlingvalve.com

317.335.2602

sales@burlingvalves.com

Represented in your area by:



